



City of Menasha Health Department COVID-19 Weekly Data Summary

October 15, 2020

Summary

- There is significant uncontrolled community spread of COVID-19 in our community. Assume you will come in contact with the virus when you are in public. Limit your trips to essential errands only, and wear a mask if you do go out. Do not attend group gatherings.
 - The tri-county area health officers issued a <u>Public Health Emergency COVID-19 Alert</u> on Friday, October 2.
 - Due to increased hospitalizations in the Fox Valley, Gov. Evers announced the opening
 of the WI State Fair Park Alternate Care Facility to accept COVID-19 patients starting on
 October 14.
- Currently in the City of Menasha the burden of confirmed COVID-19 cases is very high and the activity level is very high. The case rate for this 2-week period (September 30 October 13) is 1,439.2 cases per 100,000 population, which is an increase from a case rate of 1,176.5 cases per 100,000 population in the previous 2-week period (September 23 October 6).
- The current case load is straining our disease investigation and contact tracing capacity. Due to
 the very high case volume, City of Menasha disease investigators were unable to contact all
 confirmed cases of COVID-19 within 24 hours of the confirmed cases being communicated to
 the health department.
- The Menasha Health Department has trained three new staff members to conduct disease investigations in order to help manage all confirmed cases of COVID-19. Additional staff have been deployed as contact tracing specialists.
- The rising number of COVID-19 cases in the City of Menasha and the entire Fox Valley region prompted the Menasha Joint School District to switch all schools to virtual learning beginning on September 25.
- Wisconsin Department of Health Services Secretary-designee Andrea Palm has issued Emergency Order #3. This order limits indoor gatherings (including bars, stores, and restaurants) to 25% of a room or the total occupancy for the building. This order is in effect 8:00 AM October 8 to November 6. The full order and a list of exemptions can be found here.
- A regional COVID-19 testing site is opening at Appleton North High School on October 15. The testing site at Sunnyview Expo Center in Oshkosh is still open.
- With extremely high levels of COVID19 circulating in the Fox Cities, the City of Menasha does not recommend door to door trick-or-treating this year. There will be no official City-wide trick-or-treat hours. Consider alternatives for celebrating Halloween. Info and ideas can be found here.

Background

This data summary provides preliminary data on the confirmed cases of COVID-19 from September 30 – October 13, 2020. Case counts utilized for all graphs and tables are based on the date public health staff received and recorded the test results. Numbers here may not represent final case counts for this reporting period.





More Information

Additional resources and information about COVID-19 can be found on the following websites:

- City of Menasha Health Department COVID-19 webpage
- Wisconsin Department of Health Services
- Winnebago County Health Department
- Calumet County Public Health Division
- Centers for Disease Control and Prevention

Laboratory confirmed cases of COVID-19 in the City of Menasha in the past two weeks (Sept 30 - Oct 13)

Confirmed Case Count for past 2 weeks	Case Rate (per 100,000 people)	Burden*	Population**
252	1,439.2	Very High	17,510

^{*}Burden is based off of the case rate per 100,000 people in the past two weeks. See the next table for more information on Burden Status for the City of Menasha. Visit the DHS website for more information on this indicator at the state and county level https://www.dhs.wisconsin.gov/covid-19/local.htm

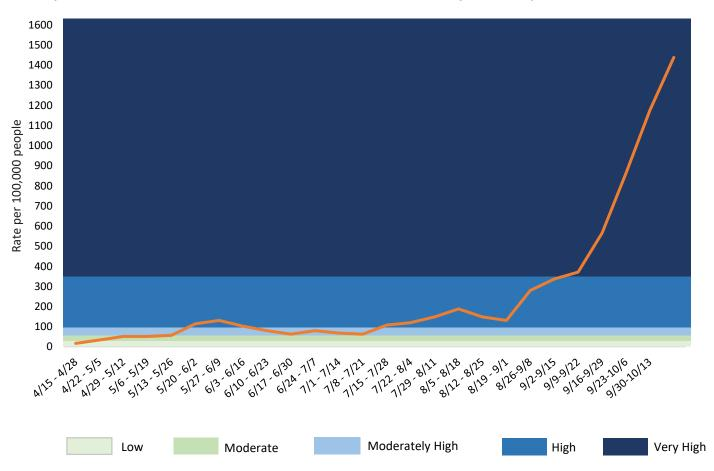
^{**}Population for the City of Menasha was retrieved from https://doa.wi.gov/DIR/Final Ests Muni 2019.pdf

Burden Status	Case Rate per 100,000 residents in the past two weeks	City of Menasha Number of cases
Low	Case rate is less than or equal to 10.	Less than 2 cases.
Moderate	Case rate is greater than 10, but less than or equal to 50.	Greater than 1 cases, but less than or equal to 8 cases.
Moderately High	Case rate is greater than 50, but less than or equal to 100.	Greater than 8 cases, but less than or equal to 17 cases.
High	Case rate is greater than 100.	Greater than 17 cases.
Very High	Case rate is greater than or equal to 350.	Equal to or greater than 62 cases.





City of Menasha COVID-19 case rate trend and burden by 2-week periods*

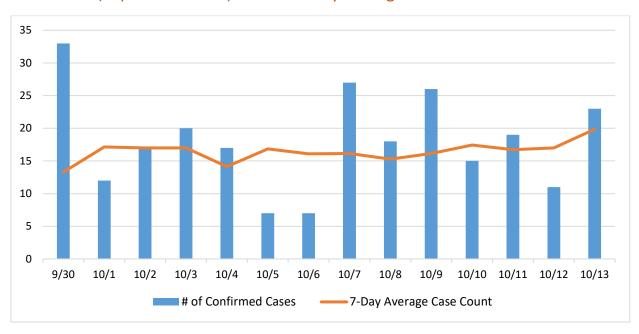


^{*}see the table above for more information about burden status.

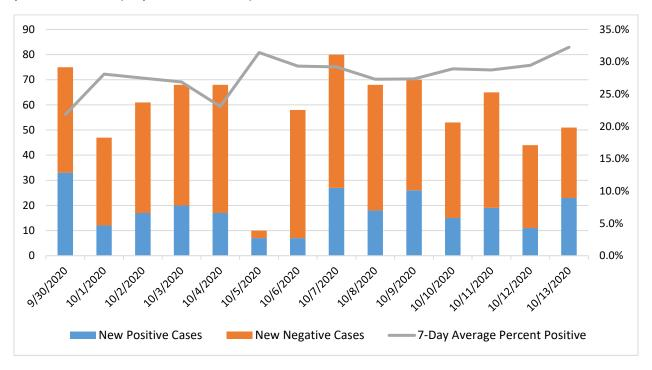




Number of confirmed COVID-19 cases by day in the City of Menasha in the past two weeks (Sept 30 – Oct 13) and the 7 day average



Total COVID-19 tests, positive and negative, by day and 7-day average percent positive tests (Sept 30 – Oct 13)



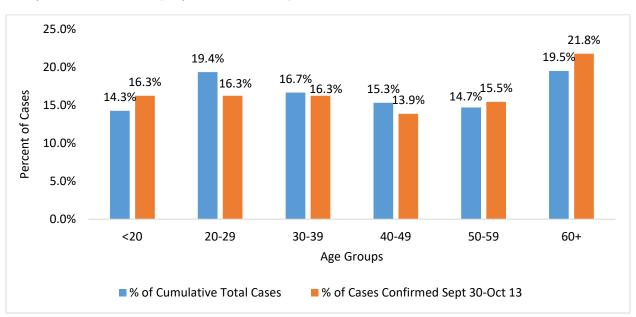




Number and percentage of laboratory confirmed cases of COVID-19 by age: cumulative and in the past two weeks (Sept 30 – Oct 13)

	Cumulative total cases		Cases in the past two weeks	
	Number of	Percentage of Total Cases	Number of	Percentage of Cases in
Age Group	Cases		Cases	Past Two Weeks
<20	95	14.3%	41	16.3%
20-29	129	19.4%	41	16.3%
30-39	111	16.7%	41	16.3%
40-49	102	15.3%	35	13.9%
50-59	98	14.7%	39	15.5%
60+	130	19.5%	55	21.8%
Total	665	100%	252	100%

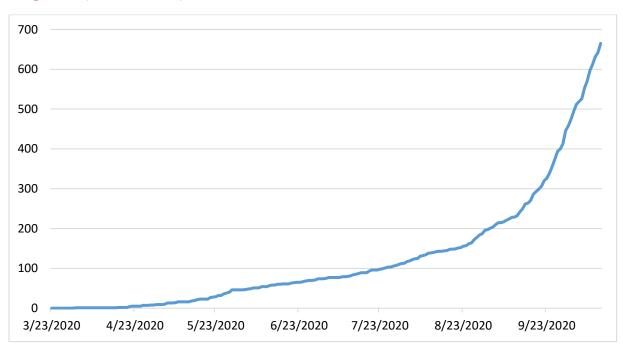
Percentage of laboratory confirmed cases of COVID-19 by age: cumulative and in the past two weeks (Sept 30 – Oct 13)







Cumulative number of confirmed cases of COVID-19 by symptom onset or diagnosis (as of Oct 13)



Active cases of COVID-19 and total number of laboratory confirmed cases in the City of Menasha (as of Oct 13)

Active Cases		Total Cases
Number of Active	Percent of Total	
Cases	Confirmed Cases	Total Number of Confirmed Cases
143	21.5%	665