
SIGN PERMIT APPLICATION	
Project Name: Cornell's Hardware	
Project Street Address: 310 While Plains Rd	
Section: 69 Block: 3 Lot(s): Zone:	
(Section, Block and Lot and Zoning District information MUST be completed by the applicant)	
Owner: FIX Holding Co Address: 50 Columbia Ave Unit 1018 Tuckahoe NY 10707	
Address: 50 Columbia Ave Unit 1018 Juckahoe Ny 10/017	
Phone #: 944-837-4372 Email: John 3 @ cornells. con	<u>~</u>
LIP Advisor Con Tab	
Lessee: W. E. Aubuchan Co Inc	
Address: 95 Abuchen Dr Westminster MA 01473	
Phone #: 978-874-65/9 Email: mm attoon @ aubuchon . Co	<u> </u>
Clay Company San Stans & Automos Contact Name Same Same	
Sign Company: San Signs + Awnings Contact Name Jamie Jones Address: 925 Saw Mill River Re Yanlus M	
Address: 425 Daw Mill Rive De Yenies 149	
Phone #: Email: Jonese Sansigns.com,	
,	
* Is lighting being proposed? YesNo If "YES", is lighting New or Existing	
* If lighting is "Existing", is the existing lighting/electrical being altered? YesNo	
* Please Note * If proposed lighting is "New" or being "Altered", a separate Electrical Permit is required.	
APPLICATION CHECKLIST	
APPLICATION CHECKLIST Submission Items	Check Box
Submission Items Completed Sign Application and Application Checklist	Check Box
Submission Items Completed Sign Application and Application Checklist Design/construction details of each proposed sign/awning at a legible and measurable scale showing:	Check Box
Submission Items Completed Sign Application and Application Checklist Design/construction details of each proposed sign/awning at a legible and measurable scale showing: Proposed lettering, colors and graphics	Check Box
Submission Items Completed Sign Application and Application Checklist Design/construction details of each proposed sign/awning at a legible and measurable scale showing: Proposed lettering, colors and graphics All proposed dimensions (sign height, length and thickness; letter heights and widths; etc.)	Check Box
Submission Items Completed Sign Application and Application Checklist Design/construction details of each proposed sign/awning at a legible and measurable scale showing: Proposed lettering, colors and graphics All proposed dimensions (sign height, length and thickness; letter heights and widths; etc.) Construction details (including, but not necessarily limited to, how the sign will be attached to a	Check Box
Submission Items Completed Sign Application and Application Checklist Design/construction details of each proposed sign/awning at a legible and measurable scale showing: Proposed lettering, colors and graphics All proposed dimensions (sign height, length and thickness; letter heights and widths; etc.) Construction details (including, but not necessarily limited to, how the sign will be attached to a building facade or anchored to the ground)	Check Box
Completed Sign Application and Application Checklist Design/construction details of each proposed sign/awning at a legible and measurable scale showing: Proposed lettering, colors and graphics All proposed dimensions (sign height, length and thickness; letter heights and widths; etc.) Construction details (including, but not necessarily limited to, how the sign will be attached to a building facade or anchored to the ground) Building elevations and/or photo simulations showing the location of all proposed signs/awnings and proposed lighting (and, where applicable, all existing signs proposed to remain), including:	Check Box
Submission Items Completed Sign Application and Application Checklist Design/construction details of each proposed sign/awning at a legible and measurable scale showing: Proposed lettering, colors and graphics All proposed dimensions (sign height, length and thickness; letter heights and widths; etc.) Construction details (including, but not necessarily limited to, how the sign will be attached to a building facade or anchored to the ground) Building elevations and/or photo simulations showing the location of all proposed signs/awnings and proposed lighting (and, where applicable, all existing signs proposed to remain), including: The dimension of the storefront on which the sign will be located. (Measured from the outside edge	Check Box
Submission Items Completed Sign Application and Application Checklist Design/construction details of each proposed sign/awning at a legible and measurable scale showing: Proposed lettering, colors and graphics All proposed dimensions (sign height, length and thickness; letter heights and widths; etc.) Construction details (including, but not necessarily limited to, how the sign will be attached to a building facade or anchored to the ground) Building elevations and/or photo simulations showing the location of all proposed signs/awnings and proposed lighting (and, where applicable, all existing signs proposed to remain), including: The dimension of the storefront on which the sign will be located. (Measured from the outside edge of the exterior building walls or from the center line of shared walls. Note that proposed wall signs	Check Box
Submission Items Completed Sign Application and Application Checklist Design/construction details of each proposed sign/awning at a legible and measurable scale showing: Proposed lettering, colors and graphics All proposed dimensions (sign height, length and thickness; letter heights and widths; etc.) Construction details (including, but not necessarily limited to, how the sign will be attached to a building facade or anchored to the ground) Building elevations and/or photo simulations showing the location of all proposed signs/awnings and proposed lighting (and, where applicable, all existing signs proposed to remain), including: The dimension of the storefront on which the sign will be located. (Measured from the outside edge of the exterior building walls or from the center line of shared walls. Note that proposed wall signs may not exceed 75% of the length of the storefront)	Check Box
Completed Sign Application and Application Checklist Design/construction details of each proposed sign/awning at a legible and measurable scale showing: Proposed lettering, colors and graphics All proposed dimensions (sign height, length and thickness; letter heights and widths; etc.) Construction details (including, but not necessarily limited to, how the sign will be attached to a building facade or anchored to the ground) Building elevations and/or photo simulations showing the location of all proposed signs/awnings and proposed lighting (and, where applicable, all existing signs proposed to remain), including: The dimension of the storefront on which the sign will be located. (Measured from the outside edge of the exterior building walls or from the center line of shared walls. Note that proposed wall signs may not exceed 75% of the length of the storefront) The dimension of the sign above the sidewalk or ground plane.	Check Box
Submission Items Completed Sign Application and Application Checklist Design/construction details of each proposed sign/awning at a legible and measurable scale showing: Proposed lettering, colors and graphics All proposed dimensions (sign height, length and thickness; letter heights and widths; etc.) Construction details (including, but not necessarily limited to, how the sign will be attached to a building facade or anchored to the ground) Building elevations and/or photo simulations showing the location of all proposed signs/awnings and proposed lighting (and, where applicable, all existing signs proposed to remain), including: The dimension of the storefront on which the sign will be located. (Measured from the outside edge of the exterior building walls or from the center line of shared walls. Note that proposed wall signs may not exceed 75% of the length of the storefront) The dimension of the sign above the sidewalk or ground plane. The type and location of proposed lighting fixtures. For free standing signs, a site plan showing:	Check Box
Submission Items Completed Sign Application and Application Checklist Design/construction details of each proposed sign/awning at a legible and measurable scale showing: Proposed lettering, colors and graphics All proposed dimensions (sign height, length and thickness; letter heights and widths; etc.) Construction details (including, but not necessarily limited to, how the sign will be attached to a building facade or anchored to the ground) Building elevations and/or photo simulations showing the location of all proposed signs/awnings and proposed lighting (and, where applicable, all existing signs proposed to remain), including: The dimension of the storefront on which the sign will be located. (Measured from the outside edge of the exterior building walls or from the center line of shared walls. Note that proposed wall signs may not exceed 75% of the length of the storefront) The dimension of the sign above the sidewalk or ground plane. The type and location of proposed lighting fixtures. For free standing signs, a site plan showing: The proposed location of the free-standing sign. (Note that free-standing signs must be located.)	Check Box
Completed Sign Application and Application Checklist Design/construction details of each proposed sign/awning at a legible and measurable scale showing: Proposed lettering, colors and graphics All proposed dimensions (sign height, length and thickness; letter heights and widths; etc.) Construction details (including, but not necessarily limited to, how the sign will be attached to a building facade or anchored to the ground) Building elevations and/or photo simulations showing the location of all proposed signs/awnings and proposed lighting (and, where applicable, all existing signs proposed to remain), including: The dimension of the storefront on which the sign will be located. (Measured from the outside edge of the exterior building walls or from the center line of shared walls. Note that proposed wall signs may not exceed 75% of the length of the storefront) The dimension of the sign above the sidewalk or ground plane. The type and location of proposed lighting fixtures. For free standing signs, a site plan showing: The proposed location of the free-standing sign. (Note that free-standing signs must be located within the property lines and may not be located within or overhanging a public right-of-way).	Check Box
Submission Items Completed Sign Application and Application Checklist Design/construction details of each proposed sign/awning at a legible and measurable scale showing: Proposed lettering, colors and graphics All proposed dimensions (sign height, length and thickness; letter heights and widths; etc.) Construction details (including, but not necessarily limited to, how the sign will be attached to a building facade or anchored to the ground) Building elevations and/or photo simulations showing the location of all proposed signs/awnings and proposed lighting (and, where applicable, all existing signs proposed to remain), including: The dimension of the storefront on which the sign will be located. (Measured from the outside edge of the exterior building walls or from the center line of shared walls. Note that proposed wall signs may not exceed 75% of the length of the storefront) The dimension of the sign above the sidewalk or ground plane. The type and location of proposed lighting fixtures. For free standing signs, a site plan showing: The proposed location of the free-standing sign. (Note that free-standing signs must be located within the property lines and may not be located within or overhanging a public right-of-way). Proposed landscaping, if applicable.	Check Box
Submission Items Completed Sign Application and Application Checklist Design/construction details of each proposed sign/awning at a legible and measurable scale showing: Proposed lettering, colors and graphics All proposed dimensions (sign height, length and thickness; letter heights and widths; etc.) Construction details (including, but not necessarily limited to, how the sign will be attached to a building facade or anchored to the ground) Building elevations and/or photo simulations showing the location of all proposed signs/awnings and proposed lighting (and, where applicable, all existing signs proposed to remain), including: The dimension of the storefront on which the sign will be located. (Measured from the outside edge of the exterior building walls or from the center line of shared walls. Note that proposed wall signs may not exceed 75% of the length of the storefront) The dimension of the sign above the sidewalk or ground plane. The type and location of proposed lighting fixtures. For free standing signs, a site plan showing: The proposed location of the free-standing sign. (Note that free-standing signs must be located within the property lines and may not be located within or overhanging a public right-of-way). Proposed landscaping, if applicable. The type and location of proposed lighting, if applicable.	Check Box
Submission Items Completed Sign Application and Application Checklist Design/construction details of each proposed sign/awning at a legible and measurable scale showing: Proposed lettering, colors and graphics All proposed dimensions (sign height, length and thickness; letter heights and widths; etc.) Construction details (including, but not necessarily limited to, how the sign will be attached to a building facade or anchored to the ground) Building elevations and/or photo simulations showing the location of all proposed signs/awnings and proposed lighting (and, where applicable, all existing signs proposed to remain), including: The dimension of the storefront on which the sign will be located. (Measured from the outside edge of the exterior building walls or from the center line of shared walls. Note that proposed wall signs may not exceed 75% of the length of the storefront) The dimension of the sign above the sidewalk or ground plane. The type and location of proposed lighting fixtures. For free standing signs, a site plan showing: The proposed location of the free-standing sign. (Note that free-standing signs must be located within the property lines and may not be located within or overhanging a public right-of-way). Proposed landscaping, if applicable.	Check Box
Submission Items Completed Sign Application and Application Checklist Design/construction details of each proposed sign/awning at a legible and measurable scale showing: Proposed lettering, colors and graphics All proposed dimensions (sign height, length and thickness; letter heights and widths; etc.) Construction details (including, but not necessarily limited to, how the sign will be attached to a building facade or anchored to the ground) Building elevations and/or photo simulations showing the location of all proposed signs/awnings and proposed lighting (and, where applicable, all existing signs proposed to remain), including: The dimension of the storefront on which the sign will be located. (Measured from the outside edge of the exterior building walls or from the center line of shared walls. Note that proposed wall signs may not exceed 75% of the length of the storefront) The dimension of the sign above the sidewalk or ground plane. The type and location of proposed lighting fixtures. For free standing signs, a site plan showing: The proposed location of the free-standing sign. (Note that free-standing signs must be located within the property lines and may not be located within or overhanging a public right-of-way). Proposed landscaping, if applicable. The type and location of proposed lighting, if applicable. Physical samples of proposed colors and materials. (If possible, provide fabric and color sample swatches with each application; Bring samples to the Sign Review meeting). Catalogue cut sheets of proposed lighting fixtures	Check Box
Submission Items Completed Sign Application and Application Checklist Design/construction details of each proposed sign/awning at a legible and measurable scale showing: Proposed lettering, colors and graphics All proposed dimensions (sign height, length and thickness; letter heights and widths; etc.) Construction details (including, but not necessarily limited to, how the sign will be attached to a building facade or anchored to the ground) Building elevations and/or photo simulations showing the location of all proposed signs/awnings and proposed lighting (and, where applicable, all existing signs proposed to remain), including: The dimension of the storefront on which the sign will be located. (Measured from the outside edge of the exterior building walls or from the center line of shared walls. Note that proposed wall signs may not exceed 75% of the length of the storefront) The type and location of proposed lighting fixtures. For free standing signs, a site plan showing: The proposed location of the free-standing sign. (Note that free-standing signs must be located within the property lines and may not be located within or overhanging a public right-of-way). Proposed landscaping, if applicable. Physical samples of proposed colors and materials. (If possible, provide fabric and color sample swatches with each application; Bring samples to the Sign Review meeting). Catalogue cut sheets of proposed lighting fixtures Color photographs of the existing building/premises, showing existing conditions, and adjacent	Check Box
Submission Items Completed Sign Application and Application Checklist Design/construction details of each proposed sign/awning at a legible and measurable scale showing: Proposed lettering, colors and graphics All proposed dimensions (sign height, length and thickness; letter heights and widths; etc.) Construction details (including, but not necessarily limited to, how the sign will be attached to a building facade or anchored to the ground) Building elevations and/or photo simulations showing the location of all proposed signs/awnings and proposed lighting (and, where applicable, all existing signs proposed to remain), including: The dimension of the storefront on which the sign will be located. (Measured from the outside edge of the exterior building walls or from the center line of shared walls. Note that proposed wall signs may not exceed 75% of the length of the storefront) The type and location of proposed lighting fixtures. For free standing signs, a site plan showing: The proposed location of the free-standing sign. (Note that free-standing signs must be located within the property lines and may not be located within or overhanging a public right-of-way). Proposed landscaping, if applicable. Physical samples of proposed colors and materials. (If possible, provide fabric and color sample swatches with each application; Bring samples to the Sign Review meeting). Catalogue cut sheets of proposed lighting fixtures Color photographs of the existing building/premises, showing existing conditions, and adjacent properties a minimum of 100 feet to the left and right and on the opposite side of the road. (Black and	Check Box
Submission Items Completed Sign Application and Application Checklist Design/construction details of each proposed sign/awning at a legible and measurable scale showing: □ Proposed lettering, colors and graphics □ All proposed dimensions (sign height, length and thickness; letter heights and widths; etc.) □ Construction details (including, but not necessarily limited to, how the sign will be attached to a building facade or anchored to the ground) Building elevations and/or photo simulations showing the location of all proposed signs/awnings and proposed lighting (and, where applicable, all existing signs proposed to remain), including: □ The dimension of the storefront on which the sign will be located. (Measured from the outside edge of the exterior building walls or from the center line of shared walls. Note that proposed wall signs may not exceed 75% of the length of the storefront) □ The dimension of the sign above the sidewalk or ground plane. □ The type and location of proposed lighting fixtures. For free standing signs, a site plan showing: □ The proposed location of the free-standing sign. (Note that free-standing signs must be located within the property lines and may not be located within or overhanging a public right-of-way). □ Proposed landscaping, if applicable. The type and location of proposed lighting, if applicable. Physical samples of proposed colors and materials. (If possible, provide fabric and color sample swatches with each application; Bring samples to the Sign Review meeting). Catalogue cut sheets of proposed lighting fixtures. Color photographs of the existing building/premises, showing existing conditions, and adjacent properties a minimum of 100 feet to the left and right and on the opposite side of the road. (Black and white or unclear photographs will not be accepted.)	Check Box
Submission Items Completed Sign Application and Application Checklist Design/construction details of each proposed sign/awning at a legible and measurable scale showing: Proposed lettering, colors and graphics All proposed dimensions (sign height, length and thickness; letter heights and widths; etc.) Construction details (including, but not necessarily limited to, how the sign will be attached to a building facade or anchored to the ground) Building elevations and/or photo simulations showing the location of all proposed signs/awnings and proposed lighting (and, where applicable, all existing signs proposed to remain), including: The dimension of the storefront on which the sign will be located. (Measured from the outside edge of the exterior building walls or from the center line of shared walls. Note that proposed wall signs may not exceed 75% of the length of the storefront) The type and location of proposed lighting fixtures. For free standing signs, a site plan showing: The proposed location of the free-standing sign. (Note that free-standing signs must be located within the property lines and may not be located within or overhanging a public right-of-way). Proposed landscaping, if applicable. Physical samples of proposed colors and materials. (If possible, provide fabric and color sample swatches with each application; Bring samples to the Sign Review meeting). Catalogue cut sheets of proposed lighting fixtures Color photographs of the existing building/premises, showing existing conditions, and adjacent properties a minimum of 100 feet to the left and right and on the opposite side of the road. (Black and	Check Box

showing the conforming signs.

AFFIDAVIT OF OWNERSHIP

State of New York County of Westchester) SS: being duly sworn, deposes and says:
(clearly print first and last name of property owner)
(check appropriate box)
I am the owner of the property for which this application is being submitted. I am an officer of the corporation that owns the property for which this application is being submitted.
Further (check applicable box):
☐ I am submitting this application on my own behalf. ☐ I am authorizing the following individual to submit this application on my behalf:
San Signs + Awnings - Jame Jones (clearly print name of individual authorized to submit this application)
Further: To the best of my knowledge, information and belief, all statements contained in this application are true, complete and correct, and all work will be performed in the manner set forth in the application and in the plans and specifications filed the rewith, and in accordance will all applicable laws, ordinances and regulations. (Signature of Owner) To ho T. Fix (Print Name of Owner) Sworn to before me this 25 day of MM, 20_22
(Signature of Notary Public)

PATRICE PORTANOVA
NOTARY PUBLIC, STATE OF NEW YORK
Registration Rumber # 01P05166025
Qualified in Westchester County
Commuscion Expires May 14, 2023













Scope of Work

2 building signs. One main entry and the other on Highland Ave.


192" (16')

EST. 1909

1-1/4" Deep Coarse Head **Wood Screws - Predrilled** and Sealed L Bracket 3/8"x4" Lags & Shields /1-1/2" HDU Wall

3.2"





HDU - Carved Sign

Fabricate (2) signs per final customer approved art work.

Black Painted 1-1/2" High Density Urethane Sign with Gold Leaf Lettering and Red Trim Outline with Carved lettering

V-carved sign letters

Date

San Signs & Awnings 925 Saw Mill River Rd. Yonkers, NY 10710

www.sansigns.com | info@sansigns.com

Ph: 914.375.6674 | Fax: 914.375.6689

Customer Information Job Name: QT 16117 - Cornell Hardware

Location: 310 White Plains Rd. Eastchester, NY 10709

United States

Date: 10/17/2022

Project Manager: Jamie Jones

Designer: Eddy S

Material: HDU | Gold Leaf

Qty: 2x

Size: 16' x 20" x 1-1/2"

Color/Copy: Black / Gold Leaf/Red

Job Description

Lamination: N/A Install: By SSA

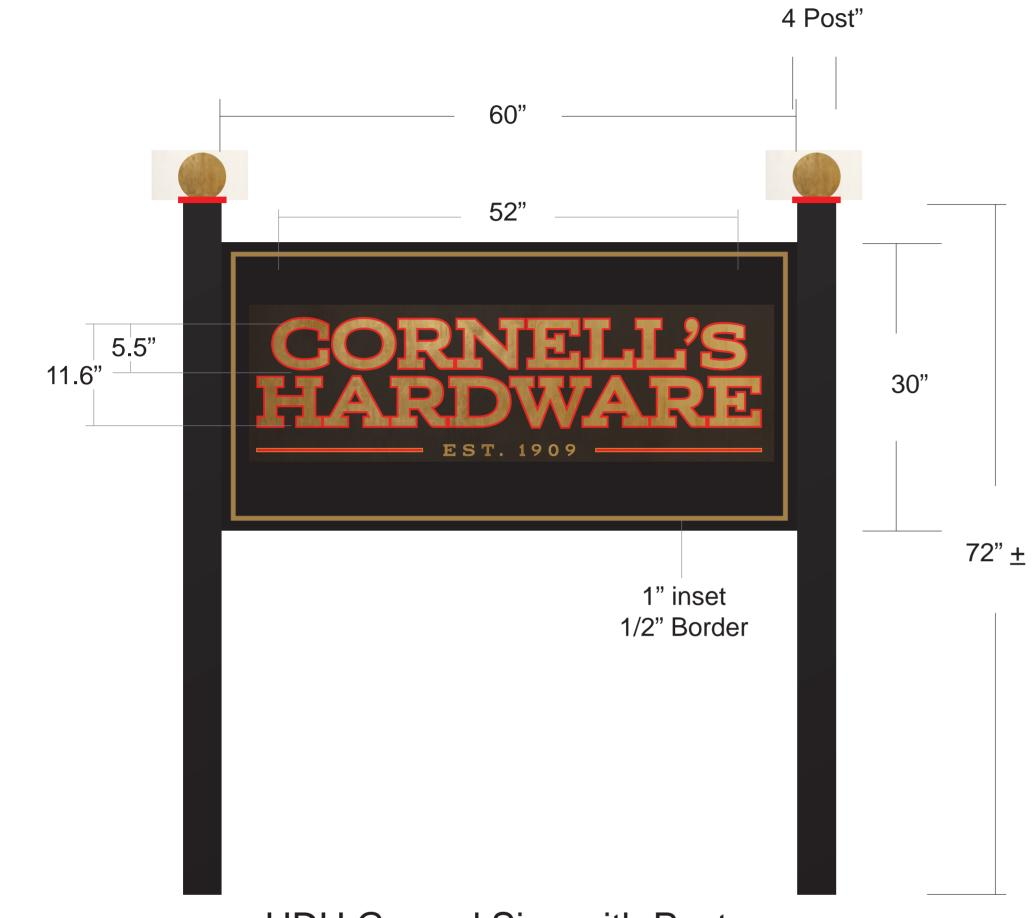
Fonts:

Customer Signature

The artwork provided is the exclusive property of San Signs. It is protected by all copyright laws. This artwork can not be used or reproduced without our consent. Unauthorized use is subject to all penalities provided for.

Customer Approval

Z:\C\Cornell\Cornells - Rebrand 2022\OR 24715 - Cornell's Hardware



HDU Ground Sign with Posts

Black painted, Carved Gold Leaf lettering and Red
Painted Trim with Gold Finials.



	Customer Information	Job Description	Customer Approval
925 Saw Mill River Rd. Yonkers, NY 10710		Material: HDU Qty: 1 Size: See Above Color/Copy: Black Gold Red Lamination: N/A	Customer Signature Date
www.sansigns.com info@sansigns.com		Install: By SSA Fonts:	The artwork provided is the exclusive property of San Signs. It is protected by all copyright laws. This artwork can not be used or reproduced without our consent. Unauthorized use is subject to all penalities provided for.



