# City of Columbia Heights Emerald Ash Borer Management Plan





February 2014

# **ACKNOWLEDGEMENTS**

# Mayor and City Council

Gary Peterson, Mayor Tammera Diehn, Councilmember Bruce Nawrocki, Councilmember Donna Schmitt, Councilmember Robert "Bobby" William, Councilmember

# PARKS AND RECREATION COMMISSION

Eileen Evans, Chair
Tom Greenhalgh, Vice Chair
Sean Clerkin, Jr.
Stan Hoium
Kevin McDonald
David Payne
Marsha Stroik
Gary Peterson, Council Representative

# City Staff

Kevin Hanson, Public Works Director Lauren McClanahan, Public Works Superintendant

# Consultant



Rainbow Treecare 11571 K-Tel Drive Minnetonka MN, 55343 Phone: 952-922-3810

# **Table of Contents**

		<u>Page</u>
Introduction		1
Purpose of th	e Plan	1
The Emerald	Ash Borer Infestation	1
Tree Inventories and	Surveys	2
Columbia Hei	ghts Public Ash Tree Inventory	2
Table	1: Columbia Heights Ash Tree Inventory, 2013	2
Columbia Hei	ghts Private Parcel Ash Survey	2
Strategies for Public	Trees	3
Protection of	High-Quality Public Ash Trees with Insecticides	3
Removals	<u> </u>	3
Canopy Repla	cement and Care	4
	Trees	
Responding to	o EAB Infestations on Private Property	4
	ate Ash Trees	
	Communication	
City Budget and Anti	cipated Implementation Costs and Benefits	5
About the Co	st, Benefit, and Budget Analysis	5
Findings of th	e Cost and Benefit Analysis	8
Budget	· · · · · · · · · · · · · · · · · · ·	9
Table	2: Budget Assumptions and Calculations	9
Appendices:		
Appendix A:	Web Resources	
Appendix B:	Columbia Heights Private Parcel Ash Survey	
Appendix C:	Cost and Benefit Findings	
Appendix D:	Comparative Charts of Costs and Benefits	
Appendix E:	Budget Summary for Years 1-20	

# Introduction

Public trees provide numerous environmental services to the City of Columbia Heights (City). These services include reducing rainfall that reaches storm drains and increasing rainfall that penetrates the soil. Trees also improve air quality by absorbing and intercepting pollutants and providing shade and windbreaks to buildings, which lowers the heating and cooling needs and reduces the pollutants created during energy production. These environmental services contribute to higher property values and decreased crime rates compared to similar properties that do not contain trees. When the quantifiable environmental benefits of trees are weighed against the costs (e.g. purchase, planting, pruning, and removal), the benefits outweigh the costs by a margin of about three to one.

According to the Public Ash Tree Inventory conducted by City staff, 935 ash trees are growing on boulevards and public spaces within the City, and all of them are at risk of being killed by the emerald ash borer (EAB). Discovered in Minnesota in 2009, EAB is spreading across the metro area. If not already in the City, it will soon arrive. As of February 2014, the nearest known EAB infested tree is 3 miles from the City's borders. To replace the 935 trees that could be lost to EAB, thousands more would need to be planted to maintain and expand the City's tree cover.

#### Purpose of the Plan

The purpose of the City of Columbia Heights Emerald Ash Borer Management Plan (Plan) is to prepare the City for the EAB infestation before it is discovered, and to buffer its impact on public and private property throughout the community. The Plan will help the City distribute the costs associated with certain and widespread tree death over an extended time period, and lessen the social and economic impacts on the quality of life in the City. By taking a proactive approach toward EAB planning and preparation, the City can better position itself to deal with the ecological and financial impacts of EAB and help prevent the City from being caught off guard.

The Director of Public Works will lead the City's efforts to implement and follow up on the provisions of this Plan, with assistance from the Public Works Superintendent and the Parks Foreman.

#### The Emerald Ash Borer Infestation

The emerald ash borer, *Agrilus planipennis*, is an exotic beetle from Asia that was discovered in the United States during the summer of 2002 near Detroit, Michigan. The adult beetles nibble on ash foliage but cause little damage. However, the larvae (during the beetle's immature stage) feed on the inner bark of ash trees and disrupt the tree's ability to transport water and nutrients. EAB may take years to build populations large enough to infest an entire tree, but

Page |1

<sup>&</sup>lt;sup>1</sup> According to the Minnesota Department of Agriculture Emerald Ash Borer Status Map. http://gis.mda.state.mn.us/eab/

once an ash tree is infested, it has almost zero chance of survival. The current evidence from Michigan and Ohio shows that it takes five to ten years to infest and kill the majority of the ash trees in a city. Cities infested with this devastating pest have lost tens of millions of ash trees and endured costs that have reached into the billions. It is highly likely the pest is currently attacking trees in the City but has yet to be discovered. The complete loss of ash trees throughout the City due to EAB would have a devastating effect on home values, quality of life, and the environment if the City does not begin to act.

# **Tree Inventories and Surveys**

To anticipate the effects of the imminent EAB infestation, the City and Rainbow Treecare (RTC) conducted a *Public Ash Tree Inventory* and *Private Parcel Ash Tree Survey*.

#### Columbia Heights Public Ash Tree Inventory

City staff completed an inventory of the ash trees on public building sites, parks and on City Right-of-ways. Staff collected a variety of useful information including tree type, location, size, and condition. Tree size was measured in inches of diameter at breast height (DBH). Tree condition was determined using a rating system of 2-7, with descriptions assigned to each rating. Table 1 summarizes the results of the inventory:

Table 1: Columbia Heights Public Ash Tree Inventory, 2013											
Condition	Condition	Total	Total Total DBH Av								
Rating	Description	Trees	TOTAL DBU	Average DBH							
2	Excellent	7	97	14							
3	Very Good	60	925	15.5							
4	Good	343	5811	17							
5	Fair	436	7480	17							
6	Poor	77	1179	15							
7	Critical	7	112	16							
0	Unassigned	5	90	18							

#### Columbia Heights Private Parcel Ash Survey

In September 2013, Rainbow Treecare (RTC) conducted a survey of the ash trees growing on private property within the City. A survey is not an inventory. An inventory counts and measures each individual tree. A survey is an appropriate alternative because it gathers a sufficient sampling of trees to be statistically representative of the whole. The *Columbia Heights Private Parcel Ash Survey* was designed to give a statistically valid estimate of the number of trees growing on private property within the City. RTC first determined the total number of private parcels in the City using publicly available information, 6,175 parcels, randomly selected

105 private parcels, and surveyed them for ash trees. Thirty six of the private parcels surveyed contained ash trees with a total of 41 ash trees counted.

The survey estimated the most likely number of ash trees growing on private property to be 2,117. With 6,175 private parcels in the City, there is approximately one ash tree for every 3 residential properties. The survey sample has a 95% chance of representing the actual total private ash tree population.

# **Strategies for Public Trees**

Public trees are defined as those existing wholly or partially upon City-owned property, such as parks or on public rights-of-way including street boulevards or medians. The City's strategies for dealing with EAB management of public trees are as follows:

- Protection of high-quality ash trees (condition 2-4) with insecticides.
- Removal of low-quality ash trees (condition 5-7 and unassigned).
- Replacement of removed public ash trees on a one-to-one basis.

# Protection of High-Quality Public Ash Trees with Insecticides

Because of the numerous benefits that trees provide to the City, efforts will be taken to protect high-quality public ash trees using chemical treatments. These treatments have been shown to be highly effective when used before EAB damage is visible, and they drastically reduce the costs associated with EAB management. Over a 10-year period, 2.5 trees can be treated for the cost of removing and replacing a single tree. The City will utilize the trunk-injection application method for the insecticide, Emamectin Benzoate, on all public ash trees during the months between leaf emergence and leaf-drop. The City adopts a balanced management approach that will allow many of the high-quality trees to be preserved while removing low-quality trees that will eventually pose a hazard to the public. This plan calls for the treatment of 410 ash trees on public land that have been identified as high-quality trees.

#### Removals

Public ash tree removal will be prioritized based on quality. The lowest quality public trees will be removed first followed by those that are no longer assets to the community (unhealthy or miss-sited). During the development review process, staff will recommend that ash trees be prioritized for removal over other species when tree impacts cannot be avoided. The current City contractor will be utilized for all public ash tree removals. This plan calls for the <u>removal of 525 low quality public ash trees</u>.

When EAB is discovered in Columbia Heights, removals will occur under the requirements and guidance of the Minnesota Department of Agriculture (MDA).

# Canopy Replacement and Care

As the budget permits, removed public ash trees will be replaced with appropriate plantings selected to enhance the planting site and add to the diversity and general health of the urban forest. The City will attempt to maintain current canopy cover as determined by repeated "flyover" analyses. New trees will be planted in accordance with the City's Tree Planting Specifications and with City ordinances related to tree diversity. No plantings will be made that cannot be adequately maintained.

# **Strategies for Private Trees**

Private trees are defined as those that exist wholly or partially upon privately owned land and exist outside of City easements and right-of-ways, such as in yards. The City will utilize the following strategies when dealing with private ash trees that are infested with EAB:

# Responding to EAB Infestations on Private Property

EAB infestations, known or suspected, on private property will be handled by City staff in accordance with existing City ordinances (See Section 4.201 of the City Code). This section of the Code gives the City the authority to enter upon private property to inspect private trees for tree pests and requires the property owner to remove the infested material. All infested material must be disposed of in accordance with the Minnesota Department of Agriculture EAB Quarantine information. Early detection and control of trees infested with EAB are important strategies for protecting surrounding ash trees. Removal of dying and dead ash trees on private property will become an increasingly important strategy as dead trees quickly become brittle and pose risks to people, property, and overhead utility lines due to falling limbs.

#### Removal of Private Ash Trees

Ultimately, the removal of dead and infested ash trees is the responsibility of the property owner (see 4.201 of the City Code). However, City resources will continue to be used to subsidize 25% of the removal cost of private trees based on the current City tree removal contract pricing. Private ash trees outnumber public ash trees, which makes successful EAB management throughout the City also depend on citizen response. Successful EAB management is enhanced when the City takes an active role in supporting private tree owners in the management process.

# **Public Education and Communication**

The Mayor, City Council, Parks and Natural Resources Commission, and the community at large will receive periodic updates on the status of EAB in our community through normal channels. All media relations will follow normal City protocol.

Public Works staff will continue to coordinate with the Minnesota Department of Agriculture and other entities concerned with EAB to ensure that the City is following the best practices for detecting and managing EAB. As timing and budget allow, staff will attend conferences, workshops, and seminars related to EAB. Staff will also maintain good communication with adjacent municipalities to ensure mutual awareness of EAB management strategies and to develop mutual aid and equipment sharing as appropriate.

The City will endeavor to educate its citizens on EAB impacts and management through the following tools on the City's website:

- An EAB informational page updated and maintained by City staff that addresses the EAB questions and concerns.
- Advertisements of the annual tree sale where the City will offer non-EAB susceptible, trees at wholesale prices.
- A contact list containing pertinent resources for EAB information and management.

In addition to making information available on the website, City staff will also educate citizens through the following methods:

- Attending community group meetings upon request.
- Disseminating information to targeted citizens surrounding known infestations.
- Appearing on local television programs.
- Collaborating with the University of Minnesota's Tree Care Advisors program and its
  educational workshops. The Tree Care Advisors are a network of community-based
  volunteers under the direction of the University's Department of Forest Resources, who
  have been trained to give free or low-cost EAB educational workshops to the public.

# **City Budget and Anticipated Implementation Costs and Benefits**

#### About the Cost, Benefit, and Budget Analysis

Appendices C, D and E present the key findings of the cost and benefit analysis that compares two primary scenarios over a 20-year study period. The first scenario, the Base Case, assumes all low-quality public trees will be preemptively removed during Years 1-5 and each tree will be replaced the same year it is removed. No high-quality trees will be treated and are assumed to succumb to EAB in accordance with the well-established "EAB death curve" and be replaced the same year they are removed. The scenario also accounts for the anticipated costs to provide a

25% public subsidy of the tree and stump removal costs to private property owners who remove ash trees on their property.

The second primary scenario, the Ash Tree Preservation Plan (ATP Plan), varies from the Base Case in only one important respect—all high-quality trees will be treated (1/3 of the trees every year). It assumes that 3% of the treated trees will succumb to EAB during the first 10 years and an additional 3% during Years 11-20. As with the Base Case, all dead trees will be replaced the same year they are removed.

The comparison of the two main scenarios account for tree size over time, costs, and tree benefits based on the National Tree Benefit Calculator. It also includes a third scenario that shows theoretical tree size and benefits as if there was no EAB infestation, and a treatment/no treatment scenario for an individual tree. Appendices C and D include tables and charts of the costs and benefit comparisons. Finally, Appendix E includes the 20-year budget figures for the ATP Plan.

The following lists the main components of the analysis:

- Physical characteristics of the 3 tree groups: Since costs and tree benefits vary by tree size, the two scenarios take into account the different average tree sizes (DBH and cross-sectional area) and growth rates for each of the 3 groups of trees—high-quality trees (condition 2-4), low-quality trees (condition 5-7), and replacement trees.<sup>2</sup>
- Costs:<sup>3</sup>
  - o Tree deaths and removals:
    - Mortality rates:<sup>4, 5</sup>
      - EAB death curve
      - Treated trees
      - Replacement trees<sup>6</sup>
    - Tree and trunk removal based on tree size at time of death<sup>7</sup>

Page |6

<sup>&</sup>lt;sup>2</sup> Growth rates for trees from: "Predicting Dimensional Relationships for Twin Cities Shade Trees," Lee E. Frelich, Department of Forest Resources, University of Minnesota, June 1992.

http://www.forestry.umn.edu/prod/groups/cfans/@pub/@cfans/@forestry/documents/asset/cfans\_asset\_24976 9.pdf.

<sup>&</sup>lt;sup>3</sup> Cost estimates assume city crews perform the work at median wages and that the city pays wholesale prices for chemical treatments. If the city contracts the work out, costs must be escalated to account for corporate profit and possibly higher operating and chemical costs.

<sup>&</sup>lt;sup>4</sup> Source of the EAB "death curve:" "EAB-Induced Ash Mortality in the Upper Huron River Watershed, SE Michigan," OARDC, Ohio State University. http://www.oardc.ohio-

state.edu/hermslab/images/Herms\_EAB\_Management\_12\_Feb\_2013.pdf

<sup>&</sup>lt;sup>5</sup> Source for mortality rates for treated and untreated trees: McCullough, Deborah G.; Mercader, Rodrigo J.; "Evaluation of potential strategies to SLow Ash Mortality (SLAM) caused by emerald ash borer (Agrilus Planipennis): SLAM in an urban forest," *International Journal of Pest Management*, Vol. 58, No. 1, January–March 2012, 9–23.

<sup>&</sup>lt;sup>6</sup> New trees have a higher mortality rate than mature trees. Plan assumes 5% of new trees will die in first year and 2% of the remaining trees over the next 5 years consistent with field studies. This will equal a 6.9% loss overall. Source: Purdue University EAB Cost Calculator. http://extension.entm.purdue.edu/treecomputer/

<sup>&</sup>lt;sup>7</sup> Averages for tree and stump removal costs are from the City of Columbia Heights.

- Replacement trees:
  - Cost of tree and planting<sup>8</sup>
  - Additional costs related to the higher maintenance costs and mortality rates of new trees versus mature trees<sup>9</sup>
- ATP Plan treatments for surviving trees: Labor, materials, and overhead based on tree size<sup>10</sup>
- Cost escalators during the peak of the infestation<sup>11</sup>
- Return on investment analysis that accounts both for inflation and the timevalue of money<sup>12</sup>

# • Benefit analysis: 13

- Overall economic value
- Property value increase
- Blended benefit factor that accounts for different economic benefit rates by land use<sup>14</sup>
- Stormwater interception
- Conservation of electricity and natural gas
- Carbon sequestration and avoidance
- Calculation of how surviving trees offset the energy consumption and carbon emissions of average Minnesota households<sup>15</sup>

Page |7

Source of estimates for purchase and planting of replacement trees: Rainbow TreeCare. New trees require more per-tree maintenance costs for pruning, watering, etc. The annual additional maintenance costs are based on: "Value, Benefits, and Costs of Urban Trees," Brian Kane, Assistant Professor, University of Massachusetts, Amherst, Jeff Kirwan, Extension Forestry Specialist, Virginia Tech. <a href="http://pubs.ext.vt.edu/420/420-181/420-181">http://pubs.ext.vt.edu/420/420-181/420-181</a> pdf.pdf.

New trees require more per-tree maintenance costs for pruning, watering, etc. The annual additional maintenance costs are based on: "Value, Benefits, and Costs of Urban Trees," Brian Kane, Assistant Professor, University of Massachusetts, Amherst, Jeff Kirwan, Extension Forestry Specialist, Virginia Tech. <a href="http://pubs.ext.vt.edu/420/420-181/420-181">http://pubs.ext.vt.edu/420/420-181/420-181</a> pdf.pdf. During the peak of the infestation, demand for all tree-related services (pruning, removals, replanting, treating, maintenance, debris management, etc.) will explode. For example, the pruning contract for the City of Fort Wayne Indiana increased 53% between the beginning and the peak of the infestation (personal communication with the City Arborist). This plan assumes the EAB death curve is an appropriate surrogate for the expected increases.

<sup>&</sup>lt;sup>10</sup> Assumed labor cost rate: Minnesota median hourly wage for pesticide handlers, sprayers, and applicators (source: http://www.bls.gov/oes/current/oes373012.htm#st) plus 25% in benefits.

During the peak of the infestation, demand for all tree-related services (pruning, removals, replanting, treating, maintenance, debris management, etc.) will explode. For example, the pruning contract for the City of Fort Wayne Indiana increased 53% between the beginning and the peak of the infestation (personal communication with the City Arborist). This plan assumes the EAB death curve is an appropriate surrogate for the expected increases.

<sup>&</sup>lt;sup>12</sup> Assumes 2% annual inflation and a 5% discount rate over the 20-year budget period.

<sup>&</sup>lt;sup>13</sup> Source: National Tree Benefit Calculator:

http://www.treebenefits.com/calculator/treeinfor.cfm?zip=55118&city=SAINT%20PAUL&state=MN&climatezone=Midwest

<sup>&</sup>lt;sup>14</sup> The National Tree Benefit calculations are based on ash trees on single-family residential lots. In order to account for the reduced economic benefits attributable to ash trees on multi-family and non-residential lots, the benefits are reduced on a pro-rata basis per the share that each land use category represents overall.

<sup>&</sup>lt;sup>15</sup> Sources for the calculations for energy and carbon offsets for the average Minnesota household are extensive and are available upon request.

# Findings of the Cost and Benefit Analysis

#### Overall costs:

- By Year 10, every dollar invested in the ATP Plan preserves over 4 times as much
   DBH compared to having to pay for the Base Case: 7,000 additional inches of trunk diameter.
- Assuming 2% annual inflation and 5% discount factor, the ATP Plan approach
  provides a return (i.e. additional dollars on top of the original investment) of \$0.22 in
  Year 3 for every dollar invested, and a return as high as \$3.37 in Year 7 for every
  dollar invested. Returns remain highly positive in Year 15 and Year 20.
- If private tree owners preserve 5% of the private trees and the City provides a 25% subsidy of the removal costs for other private trees, the program will cost the City \$216,000 over Years 1-11. This equals 30% of the total costs for the ATP Plan with the subsidy program.
- For the individual tree comparison, treatment preserves all of the tree's benefits for less than half of the costs of the no-treatment approach using less than 13 ounces of pesticide over each 10-year period.

#### Tree value:

- By Year 10, every dollar invested in the ATP Plan preserves over twice as much tree value compared to having to pay for the Base Case: \$337,000 more in overall tree value.
- By Year 10, every dollar invested in the ATP Plan preserves 33% more of the property value benefit from trees compared to the Base Case: \$71,000 more.
- By Year 10, every dollar invested in the ATP Plan preserves almost twice as much of the stormwater interception benefit compared to the Base Case: 4.4 million additional gallons.
- By Year 10, every dollar invested in the ATP Plan preserves 1.5 times as much of the electricity conservation benefit compared to the Base Case: 470 megawatt hours more. Preserved trees offset the electricity consumption of 10 Minnesota households every year.
- By Year 10, every dollar invested in the ATP Plan preserves 1.5 times as much of the natural gas conservation benefit compared to the Base Case: 65,600 more therms.
   Preserved trees offset the natural gas consumption of 21 Minnesota households every year.
- By Year 10, every dollar invested in the ATP Plan preserves twice as much of the CO<sub>2</sub> emission reduction benefit compared to the Base Case: 920 more tons. Preserved trees offset the CO<sub>2</sub> emissions of 51 Minnesota households every year.

# Budget

The City budget for 2014 includes \$12,500 for EAB management and \$65,000 for removal and replacement costs for ash and other public and private trees. The City goal is to remove and replace 60 low-quality ash trees in 2014 and 110-115 additional trees each year until this group of trees is completely replaced (refer to Table 3).

The ATP Plan implements the City budget amounts and tree removal and replacement expectations for 2014 and subsequent years. After reserving about \$20,000 per year for Years 1 to 11 to subsidize the removal of private ash trees, there will be excess funds in 2014 that could be used to treat an additional 162 trees or remove and replace an additional 17 trees. Some of the money could also fund other EAB-related activities such as detection and trap trees, or a program to subsidize the treatment of private trees that contribute to the public realm. Appendix E provides budget detail for Years 1-20.

Table 2: Budget Assumptions and Calculations <sup>16</sup>	Current	АТР	Plan
Table 2. Budget Assumptions and Calculations	Budget	2014	2015
EAB management:			
2014 budget need for treatments for EAB	\$12,500	\$8,887	\$9,232
Budget for removals and replacements (private and public ash and other trees	):		
Dollars available in 2014	\$65,000		
Low-quality trees to be removed in 2014	60	60	
Low-quality trees to be removed in subsequent years (Year 2-5)	100 to 115		116
Removal costs for ash trees and stumps		\$19,241	\$38,482
Replacement costs for ash trees		\$18,960	\$37,581
Public subsidy rate for private tree removals	25%		
Expected average annual public subsidy over Years 1-11		\$19,848	\$19,848
Total removal and replacement costs incl. public subsidy		\$58,047	\$95,909
Remaining budget (EAB and removals) for removals and replacements of trees other than ash (includes excess funds from EAB budget)		\$10,566	
Number of additional trees that can be removed and replaced with remaining budget		17	
Number of additional trees that can be treated with remaining budget		162	

# **Appendices:**

Appendix A: Web Resources

Appendix B: Columbia Heights Private Parcel Ash Survey

Appendix C: Cost and Benefit Findings

Appendix D: Comparative Charts of Costs and Benefits

Appendix E: Budget Summary for Years 1-20

<sup>&</sup>lt;sup>16</sup> Cost estimates assume city crews perform the work at median wages and that the city pays wholesale prices for chemical treatments. If the city contracts the work out, costs must be escalated to account for corporate profit and possibly higher operating and chemical costs.

# **Appendix A: Web Resources**

1. Emerald ash borer

http://www.emeraldashborer.info

2. Minnesota Department of Natural Resources on Emerald Ash Borer

http://www.dnr.state.mn.us/invasives/terrestrialanimals/eab/index.html

3. United States Forest Service on Emerald Ash Borer

http://www.nrs.fs.fed.us/disturbance/invasive species/eab/

4. Stop the Beetle presented by the USDA

http://stopthebeetle.info/

5. Minnesota Department of Agriculture on Emerald Ash Borer

http://www.mda.state.mn.us/eab

6. Emerald Ash Borer: Invasion of the Urban Forest and the Threat to North America's Ash Resource by Poland and McCullough

http://originwww.nrs.fs.fed.us/pubs/jrnl/2006/nc 2006 Poland 003.pdf

- 7. HungryPests.com by the United States Department of Agriculture on Emerald Ash Borer <a href="http://www.hungrypests.com/the-threat/emerald-ash-borer.php">http://www.hungrypests.com/the-threat/emerald-ash-borer.php</a>
- 8. Michigan Department of Agriculture and Rural Development on Emerald Ash Borer <a href="http://www.michigan.gov/mdard/0,4610,7-125-2390">http://www.michigan.gov/mdard/0,4610,7-125-2390</a> 18298---,00.html
- 9. University of Minnesota Extension on Emerald Ash Borer

http://www.extension.umn.edu/garden/insects/find/emerald-ash-borer/about/

10. Michigan State University Extension on EAB

http://msue.anr.msu.edu/resources/emerald ash boer website

11. Ohio Department of Agriculture on Emerald Ash Borer

http://www.agri.ohio.gov/eab/

12. Take Action for Trees

http://www.takeactionfortrees.com

13. The Tree Geek on Emerald Ash Borer

http://www.thetreegeek.com/emerald-ash-borer/

14. Rainbow Treecare on Emerald Ash Borer

http://www.rainbowtreecare.com/common-problems/emerald-ash-borer/

15. Stop the Emerald Ash Borer on Facebook

https://www.facebook.com/stopthebeetle

#### Videos

16. Time.com feature "Meet the Beetles" (3:41 run time)

http://content.time.com/time/video/player/0,32068,1014292160001 2079432,00.html

17. Emerald Ash Borer Research at Michigan State University (8:09 run time)

http://www.youtube.com/watch?v=QGoyrBJSnek

- 18. Invaders: Emerald Ash Borer by the Minnesota Department of Agriculture (6:19 run time) http://www.youtube.com/watch?v=cbt70Efxp5s
- 19. The Lifecycle of the Emerald Ash Borer by the Minnesota Department of Agriculture (00:30 run time)

http://www.youtube.com/watch?v=9G-0eG632OI

20. University of Illinois Extension Video on Emerald Ash Borer Identification (12:49 run time)

http://www.youtube.com/watch?v=cUod\_bw0HCU

# Appendix B



# **Private Parcel Ash Tree Survey For the City of Columbia Heights**

# Summary

In September 2013, Rainbow Treecare (RTC) conducted a survey of the ash trees growing on private property within the City of Columbia Heights (City). The survey estimated the most likely number of ash trees growing on private property to be 2,117. With 6,175 private parcels in the City, there is one ash tree for every three residential properties. The survey sample has a 95% chance of representing the total private ash tree population.

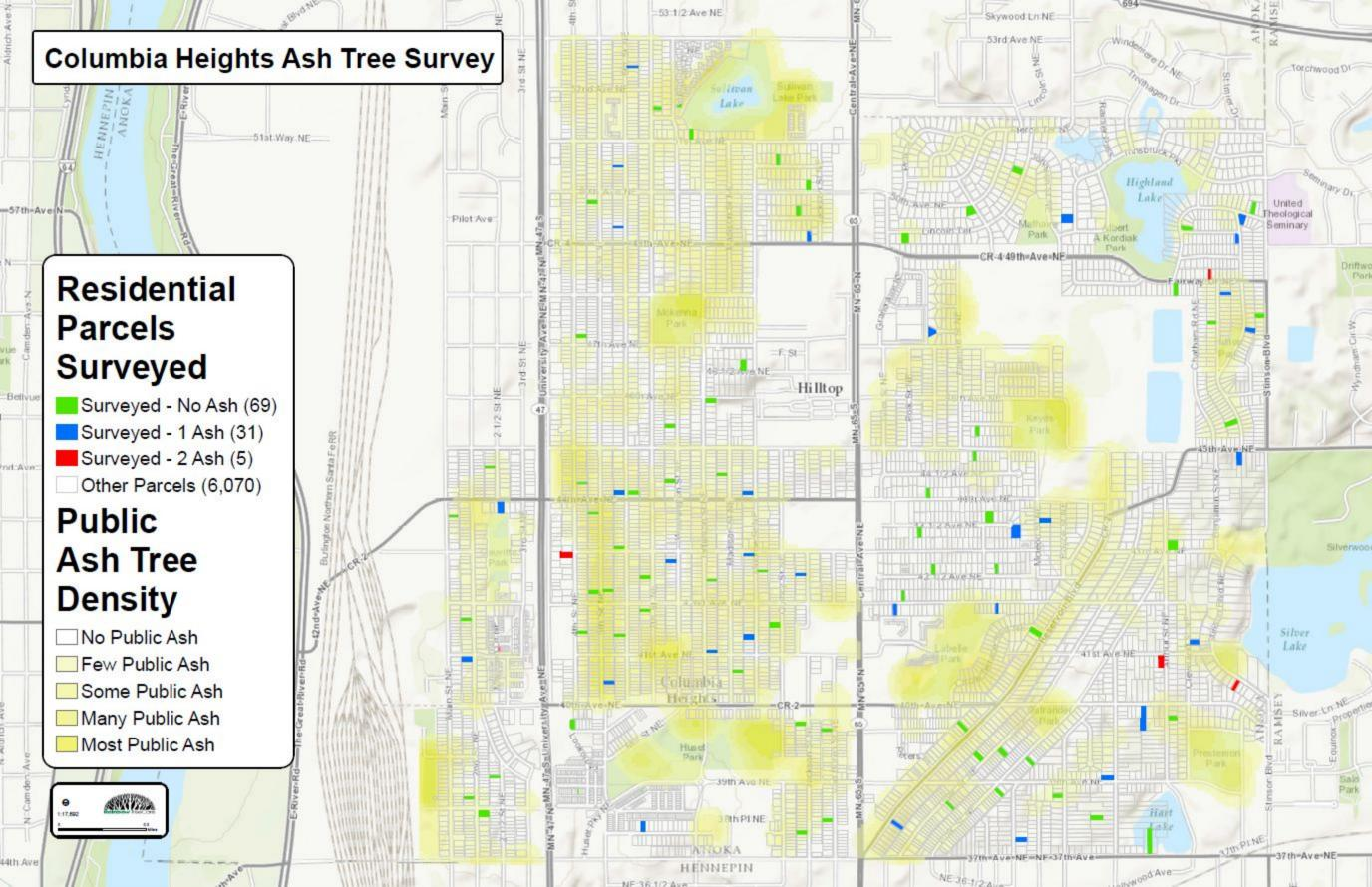
# Statistical methodology and validity

Using standard statistical methods to design the appropriate degree of accuracy for this survey, RTC established a confidence interval of  $\pm$  10%. The survey was designed to have a confidence level of 95% (95% confident that the actual number is within  $\pm$ 10%). That range would allow for the total number of private ash trees to be between 2,096 and 2,138.

The standard error (0.047) measures the survey's variation and gives the statistical likelihood that the estimate is near the true value. A smaller standard error means the estimate is less variable and therefore more likely to be accurate.

RTC first determined 6175 to be the total number of private parcels in the City using publicly available information. 105 private parcels were chosen randomly and surveyed for ash trees. 36 of the surveyed private parcels contained ash trees with a total of 41 ash trees counted. The following table lists the survey characteristics.

Private Ash Tree Survey Characteristics									
Confidence Level 95%									
Confidence Interval	± 10%								
Standard Error	0.047								
Population (total number of parcels)	6,175								
Sample Size (number of parcels)	105								
Ratio of Population to Sample Parcels	58.81								
Sample Mean	.343								
Sample Standard Deviation	.477								
Sample Variance	.227								
Sample Sum	36								

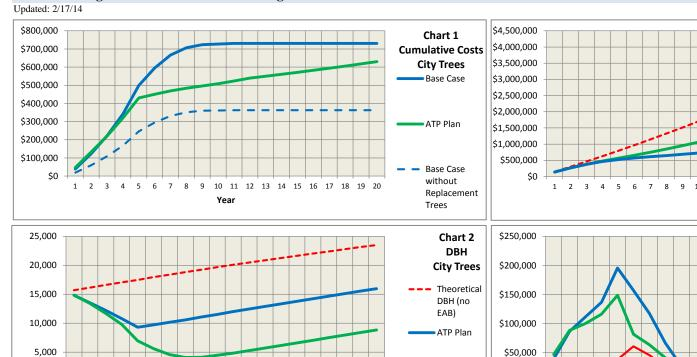


# **APPENDIX C**

Columbia Height	s Emerald Ash Borer Management Plan									
Updated: 2/17/14										
<b>Key Findings</b>										
Tiej I munigo	Key Findings for City Trees: Years 1-10		Base Case		ATP Plan		ATP Plan Iinus Base Case	Percent Difference	Public Subsidy Program	
Costs and Resulting DB	H: Years 1-10									
Total cumulative	costs	\$	727,210	\$	508,561	\$	(218,649)	-30%	\$	216,196
DBH of ash and re	eplacement trees in Year 10		4,463		11,522		7,059	158%		
Annual costs:										
Year 1		\$	39,191	\$	47,088	\$	7,897		\$	-
Year 2		\$	83,490		85,295	\$	1,805		\$	3,330
Year 3		\$	99,963	\$	88,456	\$	(11,507)		\$	12,006
Year 4		\$	119,261	\$	98,964	\$	(20,297)		\$	17,318
Year 5		\$	, -	\$	110,372	\$	(46,922)		\$	38,347
Year 6		\$		\$	20,700	\$	(75,468)		\$	60,789
Year 7		\$		\$	17,753	\$	(53,502)		\$	45,738
Year 8		\$	40,450	\$	14,954	\$	(25,496)		\$	26,152
Year 9		\$		\$	12,981	\$	(3,444)		\$	10,479
Year 10		\$	3,714	\$	12,000	\$	8,285	223%	\$	2,036
Tree benefits:										
	tive tree value for ash and replacement trees	\$	726,788	\$	1,063,697	\$	336,909	46%		
Increase in proper		\$	214,684	\$	286,183	\$	71,499	33%		
	rm water (millions of gal)		7.4		11.8		4.4	60%		
Electricity conserv	,		977		1,447		470	48%		
Natural gas conser	rvation (therms)		126,443		192,016		65,573	52%		
CO <sub>2</sub> reduction (to	ns CO <sub>2</sub> )		1,847		2,766		919	50%		
Public Subsidy of Privat	te Tree Removals		Years 1-10		Years 11-20		Totals			
Assumes 5% of pr	ivate trees are treated and survive and a 25% public subsidy of removal costs.	\$	216,196	\$	2,107	\$	218,303			
	Individual Tree Comparison (17 DBH)		No Treatment		Treatment	9/	6 Different			
Costs, Resulting DBH, a	and Tree Value: Years 1-10									
DBH in Year 10			4.8		21.3		344%			
Emamectin benzo	ate dosage (ounces)				13.1					
Total costs		\$	805	\$	288		-64%			
Number of trees th	nat can be treated for the same cost as replacement				2.8					
Tree benefits:										
	tive tree value for ash and replacement trees	\$	1,007		1,926		91%			
Increase in proper		\$	280		451		61%			
Interception of sto			10,736		22,501		110%			
Electricity conserv			1,333		2,543		91%			
Natural gas conser	\ /		174		347		99%			
CO <sub>2</sub> reduction (lbs			5,067	1	9,848		94%			

# Columbia Heights Emerald Ash Borer Management Plan

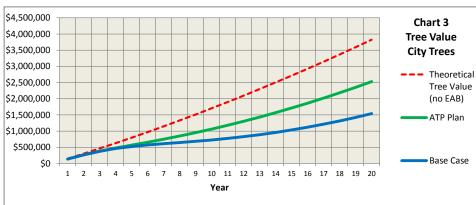
1 2 3 4 5 6 7 8 9

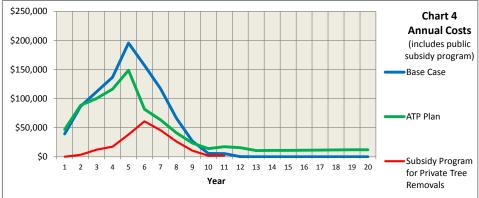


10 11 12 13 14 15 16 17 18 19 20

Year

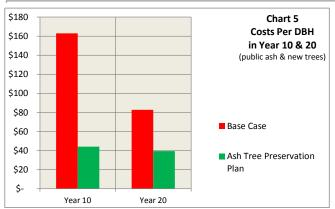
Base Case

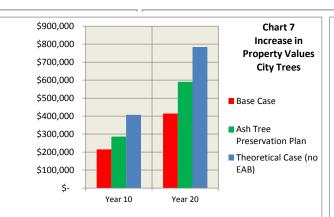


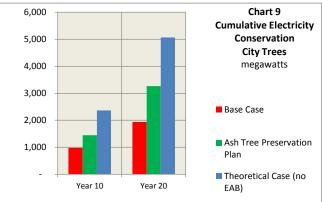


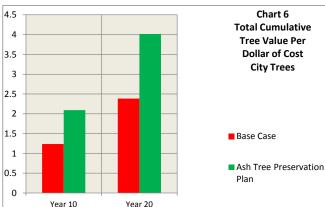
# Columbia Heights Emerald Ash Borer Management Plan

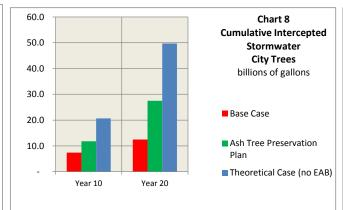
Updated: 2/17/14

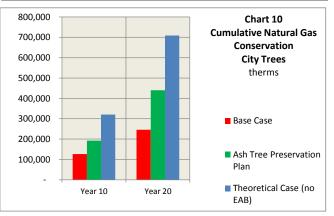


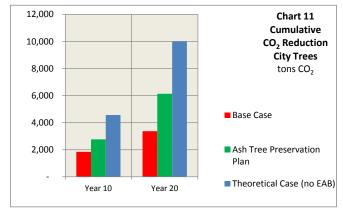












# **APPENDIX E**

Colur	nbia Heights Emerald Ash	ı Bo	rer Mai	nagemen	t Plan													
Updated	: 2/17/14																	
Summ	ary of Budgets											l				l		
			Year	Year	Year	Year	Year	Year	Year	Year	Year	Year	Year	Year				
Out-of	Pocket Costs to City for Ash Trees		1	2	3	4	5	6	7	8	9	10	15	20	Subtotals (Yr.		_	rand Totals
	(current dollars)		2014	2015	2016	2017	2018	2019	2020	2021	2022	2023	2028	2033	1-10)	11-20)		(Yr 1-20)
Base Ca	ise		-															
Preempt	ive removals		60	116	116	116	116											
	ment trees		60	124	145	153	189	106	81	49	20	4	0	) (	\$ 931	\$ 4	\$	935
Costs:													_				Ė	
	Removal costs	\$	19,241	\$ 41,040	\$ 49,035	\$ 57,778	\$ 79,398	\$ 48,148	\$ 36,226	\$ 20,714	\$ 8,300	\$ 1,613	\$ -	\$ -	\$ 361,492	\$ 1,669	\$	363,161
	Replacement tree costs	\$	19,950	\$ 42,450	\$ 50,928	\$ 61,483	\$ 77,896	\$ 48,020	\$ 35,028				\$ -	\$ -	\$ 365,718	- /	\$	
	Total costs	\$	39,191	\$ 83,490	\$ 99,963	\$ 119,261	\$ 157,294	\$ 96,168	\$ 71,255	\$ 40,450	\$ 16,425	\$ 3,714	\$ -	\$ -	\$ 727,210	. ,	\$	
	Cumulative costs	\$	39,191	\$ 122,681	\$ 222,644	\$ 341,906	\$ 499,199	\$ 595,367	\$ 666,622	\$ 707,071	\$ 723,496	\$ 727,210	\$ 730,697	\$ 730,697		, ,		ĺ
A FED TO			·					-										
ATP Pla			50		11.5	11.5	11.5											
	ive removals		60	116					100			•			\$ 525		\$	525
	s eligible for treatments		410	410		408		402				398			, , , , , ,	/-		7,950
Treatme	**		137	137				134	133	-	133	133	78	3 7	\$ 1,346	-		2,235
	ment trees		60	116	117	117	118	3	2	. 1	. 1	0	1	]	\$ 537	\$ 12	\$	549
Costs:				* ** **			* ****											
	Removal costs	\$	- ,	\$ 38,482	\$ 39,813	\$ 44,477	\$ 49,945	\$ 1,459	\$ 1,098	\$ 628			\$ 523		+,	,	\$	,
	Replacement trees	\$	- ,	\$ 37,581	\$ 39,074	\$ 43,694	\$ 48,378	\$ 6,018	\$ 3,698	\$ 1,862	\$ 668	\$ 87	\$ 358		+	\$ 3,622	\$	203,641
	Treatments	\$	8,887	\$ 9,232	\$ 9,568	\$ 10,793	\$ 12,048	\$ 13,223	\$ 12,957	\$ 12,464		\$ 11,864	\$ 8,085				<u> </u>	205,468
	Other costs	\$	-	\$ -	\$ -	\$ -	\$ -	\$ -	\$ -	\$ -	\$ -	\$ -	\$ 2,000			\$ 20,000		20,000
	Total costs	\$	. ,	\$ 85,295	\$ 88,456		\$ 110,372	\$ 20,700	\$ 17,753	\$ 14,954	\$ 12,981	\$ 12,000	\$ 10,966		\$ 508,561	\$ 121,270	\$	629,831
	Cumulative costs	\$	47,088	\$ 132,383	\$ 220,839	\$ 319,803	\$ 430,174	\$ 450,874	\$ 468,627	\$ 483,580	\$ 496,562	\$ 508,561	\$ 571,604	\$ 629,831				
Subsidy Remova	Program for Private Tree	\$	-	\$ 3,330	\$ 12,006	\$ 17,318	\$ 38,347	\$ 60,789	\$ 45,738	\$ 26,152	\$ 10,479	\$ 2,036			\$ 216,196	\$ 2,107	\$	218,303
Totals f	or City Trees and Public Subsidies	\$	47,088	\$ 88,625	\$ 100,462	\$ 116,282	\$ 148,719	\$ 81,489	\$ 63,490	\$ 41,106	\$ 23,460	\$ 14,036	\$ 10,966	\$ 12,103	\$ 724,757	\$ 123,377	\$	848,134
	Cumulative costs	\$	. ,	\$ 135,713	\$ 236,175	\$ 352,457	\$ 501,176	\$ 582,664		\$ 687,261	\$ 710,721	\$ 724,757	\$ 789,907		+ .2.,	7 120,077	1	3.0,204
Individ	ual Tree Comparison																	
	and replace in Year 6:																	
	Cumulative costs	\$	-	\$ -	\$ -	\$ -	\$ -	\$ (714)	\$ (19)	\$ (21)	\$ (24)	\$ (27)	\$ -	\$ -	\$ (805)	\$ (29)	\$	(834)
	Cumulative tree value	\$	170	\$ 177	\$ 181	\$ 186	\$ 191	\$ 14	\$ 17					\$ 84				1,580
Treat:															1		Ť	,
-	Cumulative costs	\$	(65)	\$ -	\$ -	\$ (73)	\$ -	\$ -	\$ (81)	\$ -	\$ -	\$ (89)	\$ (103)	) \$ (119	\$ (308)	\$ (222)	\$	(530)
	Cumulative tree value	\$	170		\$ 528			\$ 1.100	\$ 1,300		\$ 1.713			,	(/	\$ 31,924		42,131